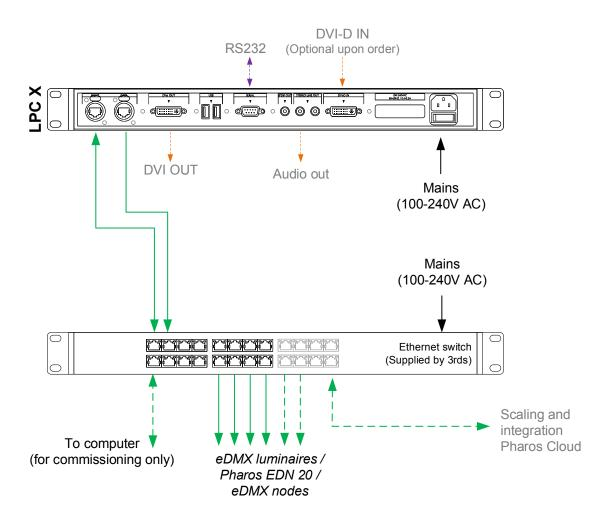
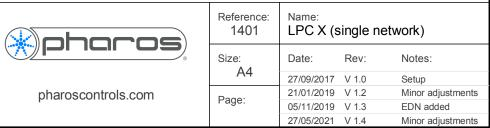
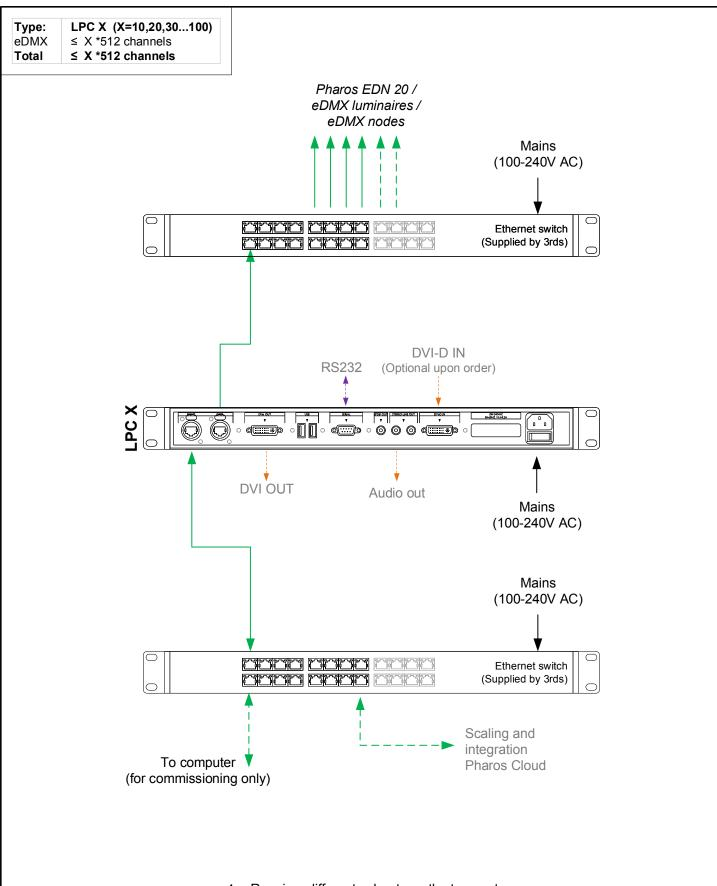
Type: LPC X (X=10,20,30...100)
eDMX ≤ X *512 channels
Total ≤ X *512 channels



- Consult the Installation Guide for technical details
- See General Notes.pdf for information on cabling types
- More configurations are possible to fulfil any project
- Contact your supplier or visit our website for support





note: Requires different subnets on the two ports

- Consult the **Installation Guide** for technical details
- See General Notes.pdf for information on cabling types
- More configurations are possible to fulfil any project
- Contact your supplier or visit our website for support

